


Nationwide seroprevalence study of Tick-borne encephalitis virus in Danish roe deer (C. capreolus)

Andersen NS^{1,2}, Skarphédinsson S², Jensen PM³, Olesen CR⁴, Kolmos HJ¹

- 1: Research Unit of Clinical Microbiology, Institute of Clinical Research, Faculty of Health Science, University of Southern Denmark, J.B. Winsløwsvej 21.2. Sal, DK-5000 Odense C.
- 2: CCEVI Clinical Center of Emerging and Vectorborne Infections, Odense University Hospital, Denmark.
- 3: Department of Plant- and Environmental Sciences, University of Copenhagen.
- 4: Department of Applied Wildlife Research, Danish Hunters' Association.



CCEVI

Corresponding author: Nanna.Skaarup.Andersen@rsyd.dk

Objective

The objective of this study was to determine whether Tickborne Encephalitis virus (TBE-virus) foci could exist outside the known endemic areas in Denmark. To explore this, we performed a high intensity sero-prevalence study of TBE-virus throughout Denmark using roe deer (C. capreolus) as sentinel. Presented here are the preliminary results.

Introduction

Tickborne encephalitis (TBE) is considered endemic on the Danish Island of Bornholm in the Baltic Sea, and was for many past decades thought to represent an isolated focus in Denmark (1-5). However, seroprevalence studies of TBEvirus in roe deer and dogs conducted in the years 2002 to 2009 indicated that TBE-virus existed in parts of Denmark from where no human cases had been reported (6-7). This was recently (2009-2011) further supported by two clinical cases of TBE in humans living and working in the forest "Tokkekøb Hegn" and in ticks from the same area (8-9). Figure 1, illustrates the known endemic TBE areas and possible TBE-virus foci based on sentinels prior to this study.

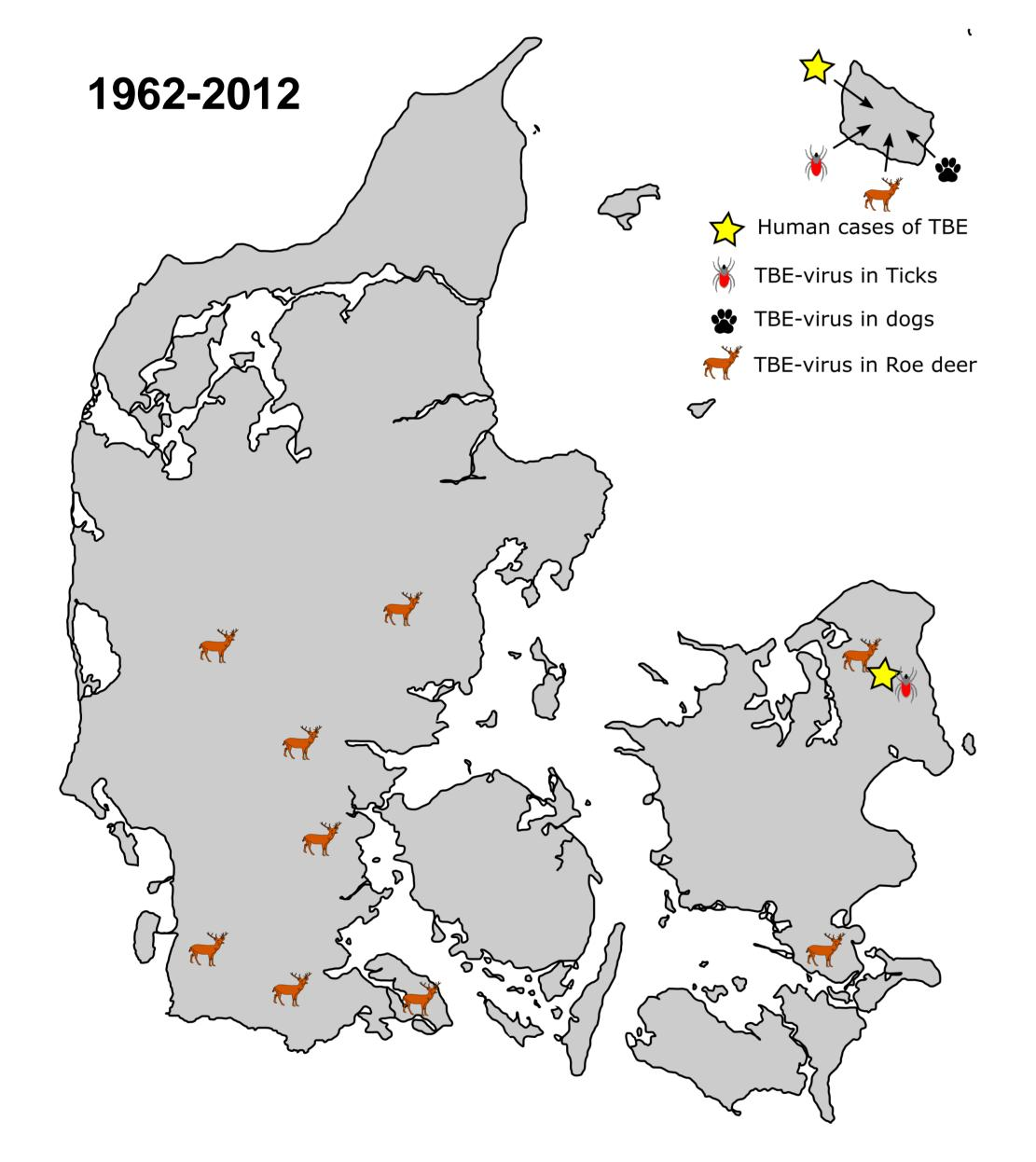


Figure 1: Areas of Denmark with confirmed TBE in humans, TBE-virus in ticks and TBE-virus antibodies identified by NT-test in roe deer and dogs, before 2013. OBS: The location of roe deer is based on state sorest districts

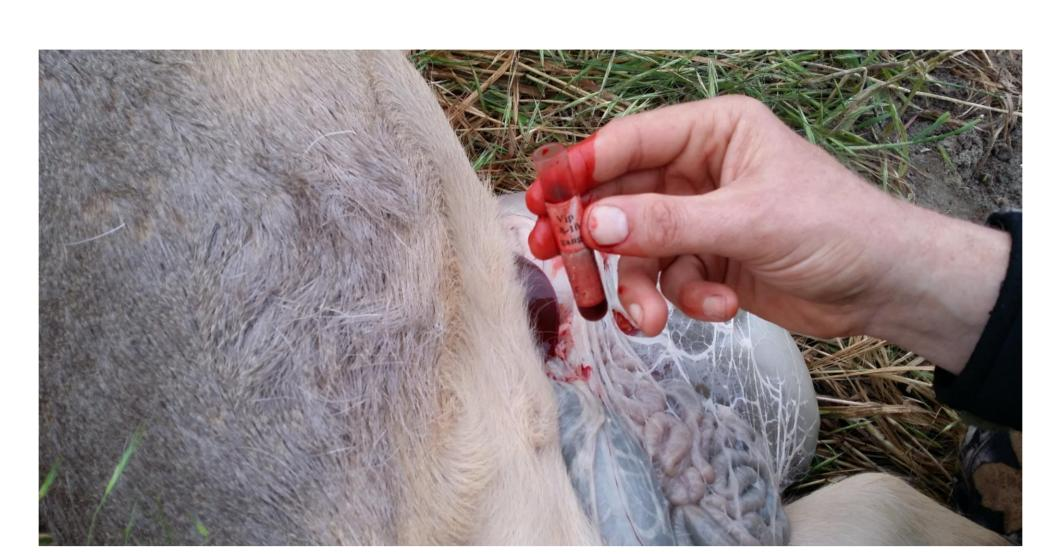


Photo 1: Bood collection when dressing fresly killed roe deer,. Photo by hunter Thomas Rasmussen

Method

Danish hunters were invited to participate during the regular hunting season of 2013-14. They were asked to obtain blood samples from roe deer when dressing freshly killed animals in the field, Photo 1. For each animal, location, sex, age, and degree of tick infestation were noted. Blood collection kits were distributed to the hunters by mail, and blood samples subsequently returned by mail to The Research Unit of Clinical Microbiology, University of Southern Denmark. From here the serum or preferably buffycoat were sent to the Department of Virology, Medical University Vienna where they were examined for the existence of TBE-virus specific antibodies by Neutralisation-test (NT-test).

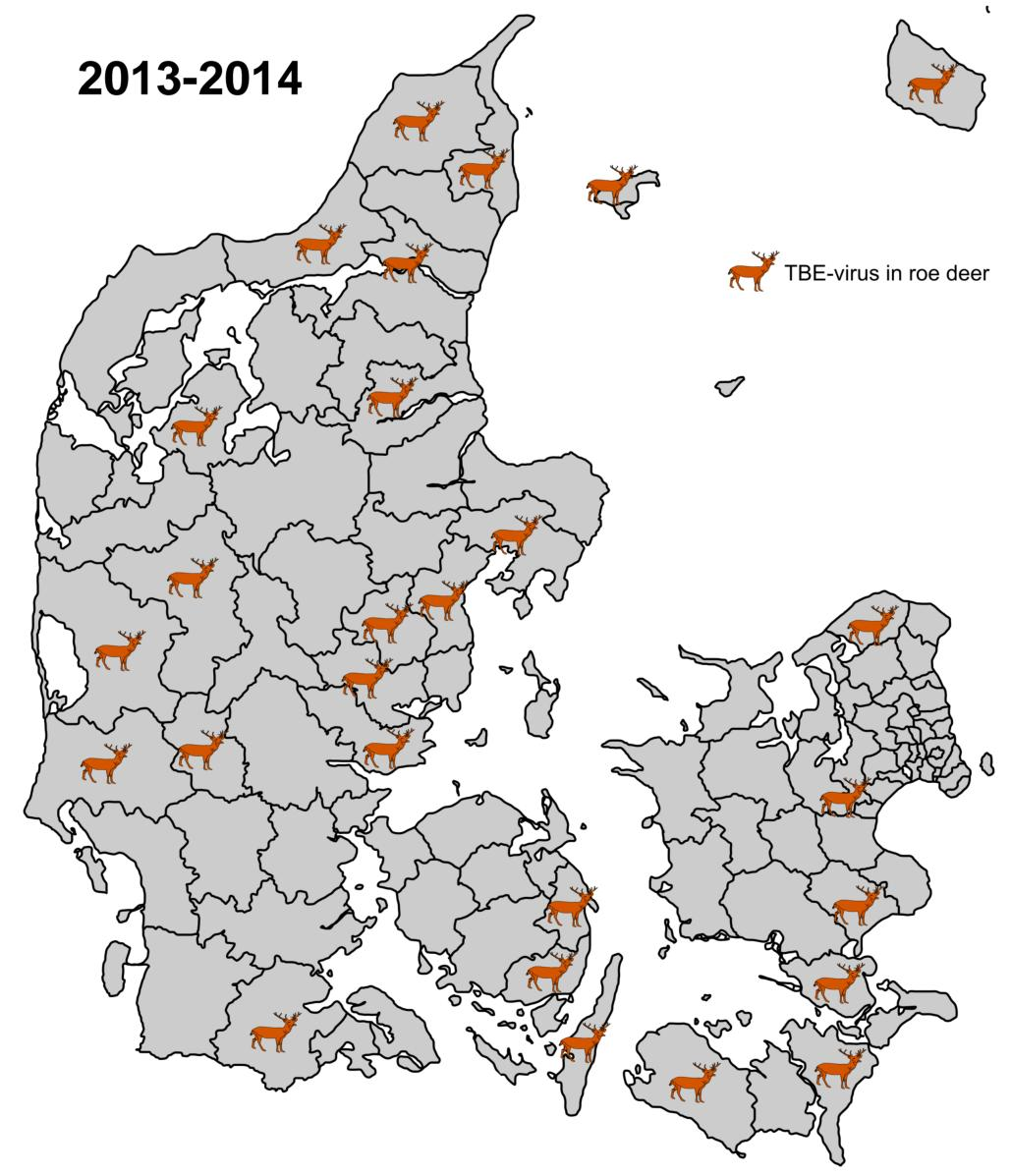


Figure 2: Areas of Denmark with TBE-virus antibodies in roe deer identified by NT-test, based on municipality. Hunting season of 2013-2014.

*NB: In the original abstract submitted to ICLB2015 the results were based on Enzyme-Linked Immunosorbent Assay (ELISA) performed at The Research Unit of Clinical Microbiolgy, University of Southern Denmark. Results of conformational NT-test on the ELISA positive-, inconclusive- and a selection of negative samples let to the decision that all roe deer samples should undergo NT-test.

REFERENCES

1. Freundt EA. The incidence of antibodies to the Russian Spring-Summer encephalitis complex of viruses in man and animals on Bornholm. Acta Pathol Microbiol Scand Suppl. 1962; Suppl 154:334–6.

2. Freundt EA. [Endemic occurrence in Bornholm of Central European virus meningo-encephalitis transmitted by ticks]. Ugeskr Laeger. 1963 Aug 9;125:1098–

104. 3. Kristiansen K. TBE in Denmark--in particular on Bornholm. Int J Med Microbiol IJMM. 2002 Jun;291 Suppl 33:62–3.

4. Laursen K, Knudsen JD. Tick-borne encephalitis: a retrospective study of clinical cases in Bornholm, Denmark. Scand J Infect Dis. 2003;35(5):354–7. 5. Jensen PM, Skarphedinsson S, Semenov A. [Densities of the tick (Ixodes ricinus) and coexistence of the Louping ill virus and tick borne encephalitis on the island of Bornholm]. Ugeskr Laeger. 2004 Jun 21;166(26-31):2563-5.

6. Skarphedinsson S, Jensen PM, Kristiansen K. Survey of tickborne infections in Denmark. Emerg Infect Dis. 2005 Jul;11(7):1055-61.

7. Lindhe KES, Meldgaard DS, Jensen PM, Houser GA, Berendt M. Prevalence of tick-borne encephalitis virus antibodies in dogs from Denmark. Acta Vet Scand. 2009;51.

8. Fomsgaard A, Christiansen C, Bodker R. First identification of tick-borne encephalitis in Denmark outside of Bornholm, August 2009. Euro Surveill Bull Eur

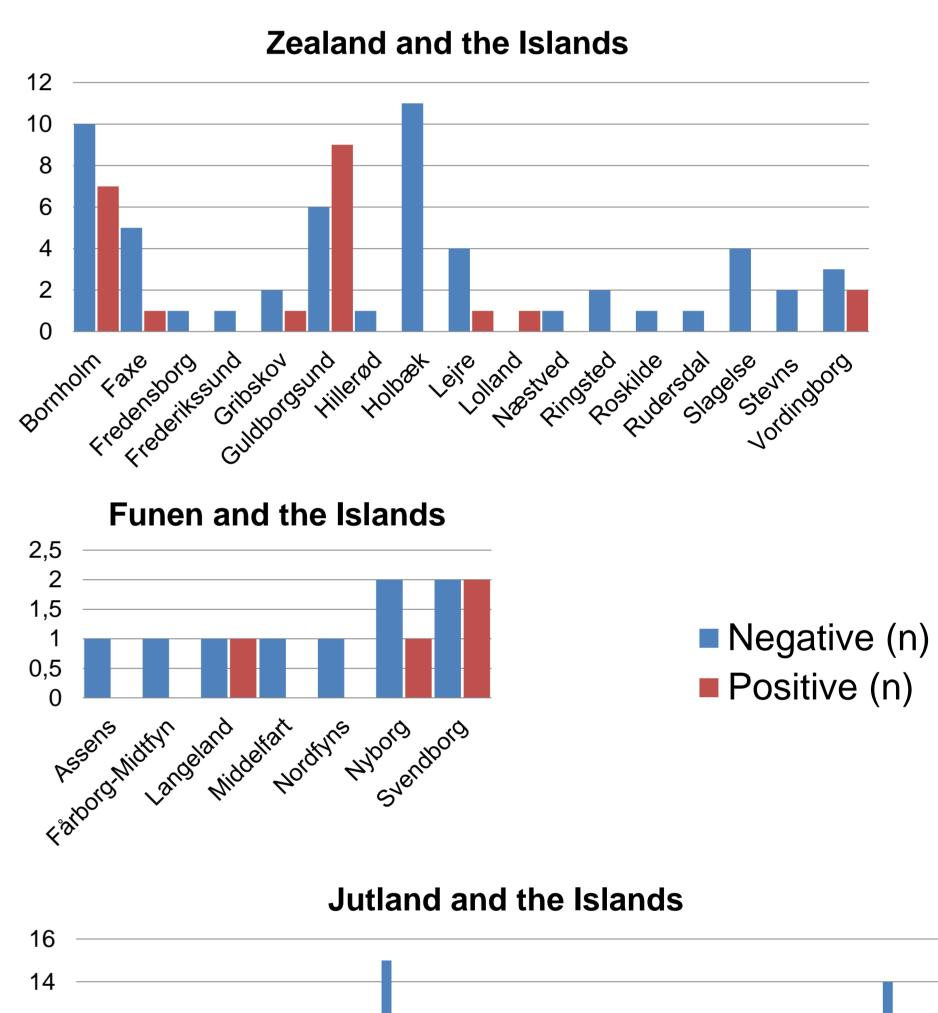
Sur Mal Transm Eur Commun Dis Bull. 2009 Sep 10;14(36).

9. Mølbak K, Christiansen AH, Nielsen LP. Tick-borne Encephalitis in Denmark. J Netw Commun Dis Control North Eur. 2009;10(2):72–4.

Results

815 samples were collected. Analysis of 364 selected samples has so far yielded 51 NTpositive and 282 NT-negative roe deer*, Table 1. 31 samples could not be analysed due to toxic effect of the serum on the cell.

The remaining 451 samples will undergo NTtesting at the Department of Virology, Medical University Vienna in the autumn of 2015. The positive samples span all of Denmark and include areas that have no past history of human TBE cases. Many positive samples originated from locations which also in previous sentinel studies have provided TBE-positive samples, but new possible TBE-virus foci have also appeared, Figure 2, shows the location of the TBE-positive roe deer (2013-2014) based on municipality.



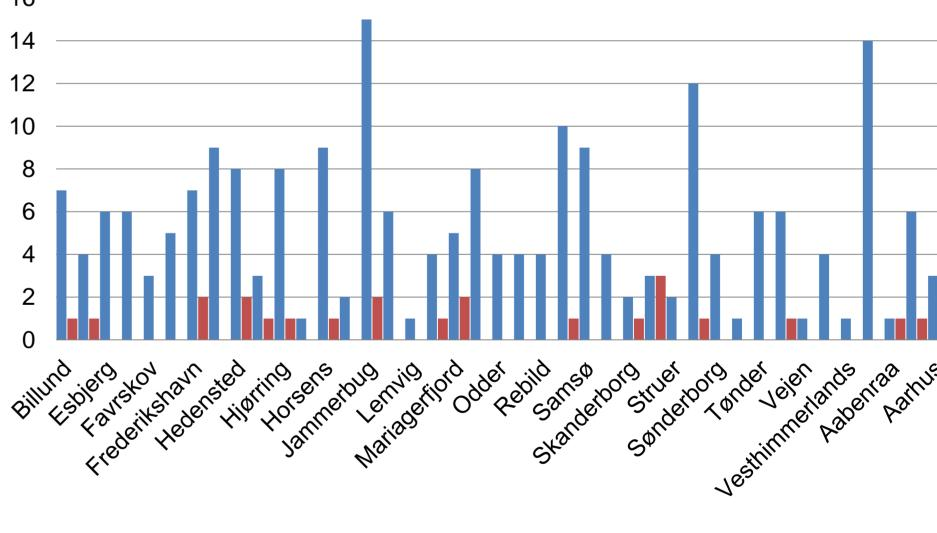


Table 1: Results of TBE-virus NT-test on Danish roe deer collected in the hunting season of 2013-2014, based on municipality.

Conclusions

These preliminary results supports our hypothesis that TBE-virus exists in Denmark beyond the currently known foci on Bornholm and North Zealand, and that medical doctors in all of Denmark should keep TBE in mind when treating a patient with symptoms of encephalitis and a history of tick exposure.

SUPPORT:

The work was founded by grants from:

- Odense University Hospital, Denmark.
- The Region of Southern Denmark
- 15. Juni Fonden
- Else Poulsens Mindelegat







